Journal of Scientific and Engineering Research, 2018, 5(5):193-202



Research Article

ISSN: 2394-2630 CODEN(USA): JSERBR

Paulownia for District Heating: A Fuzzy Inference System

Michael Tsatiris, Kiriaki Kitikidou

Department of Forestry and Management of the Environment and Natural Resources, Democritus University of Thrace, Orestiada 68200, Greece

Abstract In this paper the annual district heating at a district heating plant in relation to the cultivating area with paulownia and to the land's yield was estimated by the building a Mamdani-type fuzzy inference system using the Fuzzy Logic Toolbox Graphical User Interface (GUI) Tools of Matlab (Intelligent system). Data for this study were collected by research papers. This industrial unit will contribute to the local development as it can provide jobs for a great part of the rural population for the cultivation of paulownia. The cultivation of paulownia is one of the new promising energy crops for district heating and it constitutes a way out from the problems that the agricultural sector faces nowadays. In this paper an ideal solution was estimated which is formulated as follows "the district heating plant absorbing the paulownia's production of a cultivating area of 657 acres and having a mean land's yield in the order of 16 tons dm/acre/year would produce 5,000 KW of heat annually". The consumption (combustion) of 10,469 tons dm of paulownia biomass annually is required for the production of a thermic power of the district heating plant in the order of 5 MW (or 5,000 KW) to meet the needs for space heating and water heating of 500 homes. 657 acres cultivated with paulownia are required for district heating of these 500 dwellings. Such an area of land would offer a complementary occupation to a significant number of young farmers for the cultivation of paulownia which will probably be well subsidized, will provide economic motives to the planters, support the agricultural economy and sustain the population in the countryside.

Keywords paulownia, district heating plant, fuzzy logic, Mamdani-type FIS

Introduction

The authors believe that the establishment of a district heating industrial unit which will use paulownia as a plant raw material will comprise respiration on local level because apart from the heat production, the cultivation of paulownia which will probably be well subsidized, will provide economic motives to the planters, support the agricultural economy and sustain the population in the countryside. In this paper the annual heat's generation at a district heating plant in relation to the cultivating area with paulownia and to the land's yield was estimated by the building a Mamdani-type fuzzy inference system using the Fuzzy Logic Toolbox Graphical User Interface (GUI) Tools of Matlab (Intelligent system).

Paulownia

Paulownia is a deciduous, fast growing, very adaptable hardwood tree (family *Paulowniaceae*, previously in the family *Scrophulariaceae*) comprised of nine species and a few natural hybrids that are indigenous in China and East Asia [1]. Important species in this genus include *P. albiphloea*, *P. australis*, *P. catalpifolia*, *P. elongata*, *P. fargesii*, *P. fortunei*, *P. kawakamii*, and *P. tomentosa*. *Paulownia* species are found growing under cultivated conditions in several parts of the world including China, Japan and Southeast Asia, Europe, north and central America and Australia [2]. Species in the genus are extremely adaptive to wide variations in edaphic and

climatic factors and grow well on lands deemed marginal. In China, *Paulownia* grows in regions from the plains to elevations up to 2000 feet [2]. It exhibits a number of desirable characteristics such as rot resistance, dimensional stability and a high ignition point [3] which ensure the popularity of its timber in the world market [4]. Under natural conditions a 10 year old Paulownia tree measures 30 - 40 cm diameter at breast height (dbh) and contains a timber volume of 0.3 - 0.5 m³ [5]. Paulownia timber is lightweight, yet strong, dries rather rapidly and it has an aesthetically pleasing light colored grain, does not warp or crack or deform easily. In addition, the wood is easily worked with, suitable for the manufacture of furniture, plywood and musical instruments and it has excellent insulation properties [2]. Paulownia is suitable to reclaim abandoned farmlands or to restore soils where special emphasis is focused on biomass production. Most species of Paulownia because are extremely fast growing can be harvested in 15 years for biomass production for energy purposes [6]. The paulownia's yield for the infertile rainfed lands ranges from 15.2-16.8 tons dm/acre/year, while for the fertile irrigated lands from 17.6-20 tons dm/acre/year [1-2, 4-6].

District heating

What is district heating?

District heating systems provide multiple buildings or dwellings with heat and hot water from a central boiler house, or 'energy centre'. The system can provide heating or cooling which is transferred from the energy centre through a network of highly insulated pipes carrying the water to each building. Every building or apartment has a heat exchange unit including a heat meter to monitor how much heat is used.

Depending on the size and density of the network, there are a number of different energy sources that can be used for district heating, including biomass, geothermal heat, energy from waste, solar systems, heat pumps, waste heat from industrial processes, in addition to conventional boilers and cogeneration [7].

Main Components of a District Heating System

Energy is transferred from the energy centre via the district heating pipework, then through two plate heat exchangers housed within the Hydraulic Interface Unit (HIU). The HIU is the equivalent of a domestic combination boiler, providing heat energy to the secondary circuits, domestic hot water & heating within the house.

Advantages of district heating

Compared to owning on-site boiler, conversion to district heating can benefit the user in a number of ways [8-9]:

- Energy Cost the ability to generate heat at low costs means district heating can contribute to the goal of reducing fuel poverty.
- Reliability systems are built with stand-by heating capacity to ensure that heat is always available.
- Tenant Comfort hot water district heating provides even heating that is easily controlled, particularly when compared to older heating systems.
- Reduced Investment In a new building, the owner avoids the cost of purchasing a boiler and associated facilities such as a flue.
- Energy Efficiency Conversion to district heating can result in substantial energy savings. The user pays only for the heat that is actually used.
- Domestic hot water can be generated instantaneously through a dedicated heat exchanger, saving the losses incurred with storage and eliminating the time delay in regeneration.

Disadvantages of district heating

- If you have an electric heating system or no central heating you will need to install a wet system (radiator or underfloor piping).
- Upheaval of laying the district heating pipes, although routes to minimise disturbance are available in most cases.
- A reasonable amount of space is required for the central energy centre including fuel storage.



• Having to cross physical barriers, such as railways, major highways and waterways, can make district heating pipe work much more expensive and introduce delays in construction.

District Heating Examples from Europe

Many European countries have long traditions of district heating. Over 100 years ago Denmark commissioned its first CHP plant using household waste to generate electricity with the surplus heat used for district heating. In 2005, Denmark had 430 city- wide (public) district heating systems with 300 CHP units and 130 heat-only boilers. All the heat-only boilers and 15 of the CHPs are fueled by wood or straw. In addition, there are about 480 private (small) CHP and heat-only plants (for greenhouses, schools, etc.). Also, 60% of all houses and residential units in Denmark are supplied with district heating; 25% (or more than 600,000 houses) are heated by biomass- based district heating [9]. For many decades, oil was the primary fuel as district heating spread throughout the country. Renewable energy sources—wood, straw and biogas—became important fuels during the oil crises of the mid- and late-1970s. Climate policies became the key driver for renewables in the 1990s. Sweden has over 400 wood-fired district heating plants each with a capacity of over 5 MW. Wood fuel in district heating. In 2007, district heating (as an "energy carrier") contributed about 12% of the total supply in Sweden. At the same time, district heating made up approximately 29% of the energy delivered to the residential and service sectors throughout the country (non-industrial). Renewable energy, as a share of total

Working with the Fuzzy Logic Toolbox

The Fuzzy Logic Toolbox provides apps to let you perform classical fuzzy system development and pattern recognition. In general, using the Fuzzy Logic Toolbox, you can [11-12]:

• Develop and analyze fuzzy inference systems

energy generation in Sweden, was nearly 44% in 2007 [10].

- Develop adaptive neurofuzzy inference systems
- Perform fuzzy clustering.

What Are Fuzzy Inference Systems?

Fuzzy inference is the process of formulating the mapping from a given input to an output using fuzzy logic. The mapping then provides a basis from which decisions can be made or patterns discerned. The process of fuzzy inference involves: Membership Functions, Logical Operations and If-Then Rules. Two types of fuzzy inference systems can be implemented in the Fuzzy Logic Toolbox: Mamdani-type and Sugeno-type. These two types of inference systems vary somewhat in the way outputs are determined [13-15].

Mamdani-type inference is a type of fuzzy inference in which the fuzzy sets from the consequent of each rule are combined through the aggregation operator and the resulting fuzzy set is defuzzified to yield the output of the system.

Sugeno-type inference is a type of fuzzy inference in which the consequent of each rule is a linear combination of the inputs. The output is a weighted linear combination of the consequents.

Mamdani's fuzzy inference method is the most commonly seen fuzzy methodology. Mamdani's method was among the first control systems built using fuzzy set theory. It was proposed in 1975 by Ebrahim Mamdani [15] as an attempt to control a steam engine and boiler combination by synthesizing a set of linguistic control rules obtained from experienced human operators. Mamdani's effort was based on Lotfi Zadeh's 1973 paper on fuzzy algorithms for complex systems and decision processes [16].

Mamdani-type inference expects the output membership functions to be fuzzy sets. After the aggregation process, there is a fuzzy set for each output variable that needs defuzzification. It is possible, and in many cases much more efficient, to use a single spike as the output membership function rather than a distributed fuzzy set. This type of output is sometimes known as a singleton output membership function, and it can be thought of as a pre-defuzzified fuzzy set. It enhances the efficiency of the defuzzification process because it greatly simplifies the computation required by the more general Mamdani method, which finds the centroid of a two-dimensional function. Rather than integrating across the two-dimensional function to find the centroid, the weighted average

of a few data points is used. In general, Sugeno-type systems can be used to model any inference system in which the output membership functions are either linear or constant [17-18].

Fuzzy inference systems have been successfully applied in fields such as automatic control, data classification, decision analysis, expert systems and computer vision. Because of their multidisciplinary nature, fuzzy inference systems are associated with a number of names, such as fuzzy-rule-based systems, fuzzy expert systems, fuzzy modeling, fuzzy associative memory, fuzzy logic controllers, and simply (and ambiguously) fuzzy systems [19-20].

Methodology

Fuzzy Logic Toolbox Graphical User Interface (GUI) Tools to build a Mamdani-type fuzzy inference system

The Fuzzy Logic Toolbox Graphical User Interface (GUI) Tools were used in this paper to build a Mamdanitype fuzzy inference system (FIS). The following GUI tools were used to build, edit and view the fuzzy inference system:

<u>Fuzzy Inference System (FIS) Editor</u> to handle the high-level issues for the system—How many input and output variables? What are their names? Fuzzy Logic Toolbox software does not limit the number of inputs. However, the number of inputs may be limited by the available memory of the machine. If the number of inputs is too large or the number of membership functions is too big, then it may also be difficult to analyze the FIS using the other tools.

<u>Membership Function Editor</u> to define the shapes of all the membership functions associated with the input and output variables of the FIS.

Rule Editor to edit the list of rules that defines the behavior of the system using full English-like syntax.

<u>Rule Viewer</u> to view the fuzzy inference diagram. Rule Viewer is used as a diagnostic to see, for example, which rules are active or how individual membership function shapes influence the results. Rule Viewer lets you view the detailed behavior of a FIS to help diagnose the behavior of specific rules or study the effect of changing input variables.

<u>Surface Viewer</u> to view the dependency of one of the outputs on any one or two of the inputs. It generates and plots an output surface map for the system. Surface Viewer generates a 3-D surface from two input variables and the output variable of a FIS.

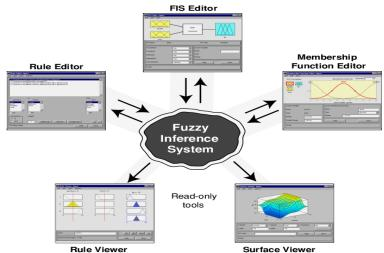


Figure 1: A Mamdani-type fuzzy inference system using the Fuzzy Logic Toolbox Graphical User Interface (GUI) Tools. The Membership Function Editor (top right), FIS Editor (center), Rule Editor (top left), Rule Viewer (bottom left) and Surface Viewer (bottom right).

The Problem

Given two sets of numbers, the first one between 0 and 840 acres and the second one between 0 and 20 tons dm/acre/year that respectively represent the cultivating area with paulownia and the land's yield. What should the annual production of heat be? In this paper the annual heat's generation at a district heating plant in relation

to the cultivating area with paulownia and to the land's yield was estimated by the building a Mamdani-type fuzzy inference system using the Fuzzy Logic Toolbox Graphical User Interface (GUI) Tools of Matlab (Intelligent system). Data for this study were collected by research papers concerning the range of paulownia yield for various land categories (infertile rainfed land, fertile irrigated land).

Results-Discussion

Building of a Mamdani-type Fuzzy Inference System

Fuzzy Approach

The following 3 rules were set:

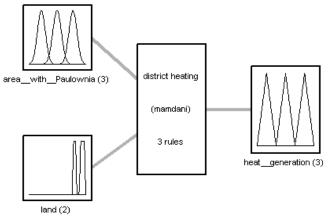
- If cultivating area with paulownia is small and land is infertile rainfed, then the annual production of heat is low;
- If cultivating area with paulownia is satisfactory, then the annual production of heat is satisfactory;
- If cultivating area with paulownia is large or land is fertile irrigated, then the annual production of heat is high.

The four basic steps for building and simulating of a fuzzy logic system are the following [12, 18, 21]:

- Defining inputs and outputs;
- Creating membership functions;
- Creating rules;
- Simulating the results of a fuzzy logic system.

1st Step-defining Inputs and Outputs

The Mamdani-type fuzzy inference system was selected in the FIS Editor. This problem has 2 input variables and 1 output variable. The input 1 variable is the "cultivating area with paulownia". The input 2 variable is the "land's yield". The output variable is the "annual production of heat" (Fig. 2).



System district heating: 2 inputs, 1 outputs, 3 rules Figure 2 Defining inputs and outputs

2nd Step-creating Membership Functions

The membership functions for the 3 variables were defined, namely for the variables: "cultivating area with paulownia", "land's yield", "annual production of heat". The gaussmf was selected as a type of membership function for the input 1 variable "cultivating area with paulownia". The number of membership functions is 3 (small, satisfactory, large). The range of "cultivating area with paulownia" is between 0 and 840 acres (Fig. 3).

The trapmf (trapezoid membership function) was selected as a type of membership function for the input 2 variable "land's yield". The number of membership functions is 2 (infertile rainfed, fertile irrigated). The range of "land's yield" is between 0 and 20 tons dm/acre/year (Fig. 4).



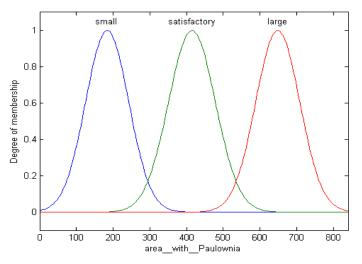


Figure 3: The three membership functions (small, satisfactory, large) for the input 1 variable "cultivating area with paulownia"

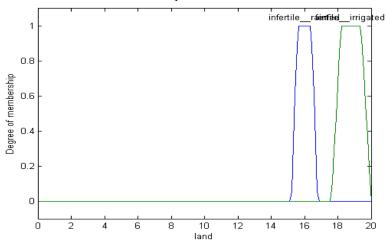


Figure 4: The two membership functions (infertile rainfed, fertile irrigated) for the input 2 variable "land's yield"

The trimf (triangular membership function) was selected as a type of membership function for the output variable "annual production of heat". The number of membership functions is 3 (low, satisfactory, high). The range of "annual production of heat" is between 0 and 6,000 KW (Fig. 5).

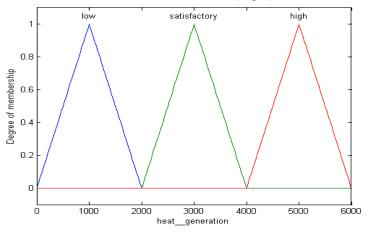


Figure 5: The three membership functions (low, satisfactory, high) for the output variable "annual production of heat"

Journal of Scientific and Engineering Research

3rd Step-creating Rules

Rule statements are constructed automatically in the Rule Editor. The 3 rules of fuzzy approach were added in the Rule Editor (Fig. 6).

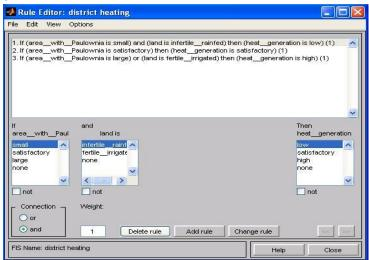


Figure 6: The rule editor: the three rules are appeared in the up part of this window

4th Step-simulating the Results of a Fuzzy Logic System The results of Rule Viewer (Fig. 7) and Surface Viewer (Fig. 8) of a Mamdani-type fuzzy inference system are simulated and analyzed.

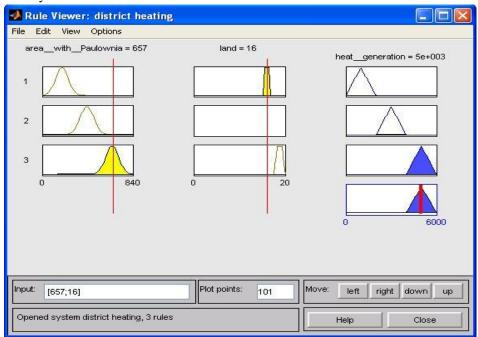


Figure 7: The rule viewer

In the Rule Viewer (Fig. 7), each column shows a set of membership functions for a particular variable. 3 membership functions for "cultivating area with paulownia" input 1 variable, 2 membership functions for "land's yield" input 2 variable and 3 membership functions for "annual production of heat" output variable are presented in Fig. 7.

Each membership function in this set is associated with a particular rule and maps input variable values "cultivating area with paulownia" and "land's yield" to rule input values. In other words, the number of rows here is the number of rules that the authors have. The first row corresponds to the first rule, the second row corresponds to the second rule and the third row corresponds to the third rule. The plots in the output column show how the rules are applied to the output variable. The bottom right plot shows how the output of each rule

Journal of Scientific and Engineering Research

is combined to make an aggregated output and a defuzzified value. The red line provides the defuzzified value for the annual production of heat. The input value for "cultivating area with paulownia" is 657 acres and the input value for "land's yield" is 16 tons dm/acre/year and they correspond to an output value for "annual production of heat" equal to 5,000 KW.

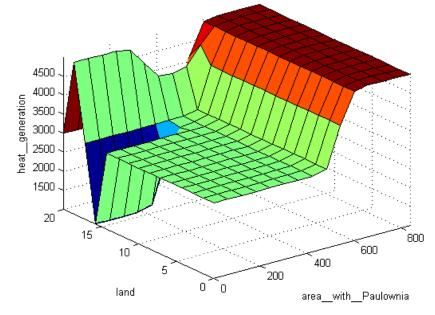


Figure 8: The surface viewer: annual production of heat as it is affected by the cultivating area with paulownia and land's yield

The Surface Viewer (Fig. 8) displays a surface that represents a mapping from the "cultivating area with paulownia" and the "land's yield" to the "annual production of heat". This shows a high value of annual production of heat for large cultivating area with paulownia and fertile irrigated lands, a low value of annual production of heat for a small cultivating area with paulownia and infertile rainfed lands as well as a large flat area in the middle corresponding to a satisfactory (medium) annual production of heat for satisfactory (medium) cultivating area with paulownia.

District heating plant 5 MW fuelled with paulownia to meet the heating needs of 500 residences

Provided that the district heating plant operates throughout the year and 24 hours / 24 hours, 10,469 tons dm paulownia's biomass should be consumed (burnt) annually to meet the needs for space heating and water heating for a community of 500 homes (50,000 m²), where the heating consumers's power is 5 MW (or 5,000 KW). 657 acres cultivated with paulownia are required for district heating of these 500 dwellings. 16 tons dm / acre / year were taken as the mean yield of paulownia. According to Bain and Overend (2002) 10 KW / residence are required for district heating.

The consumption (combustion) of 10,469 tons dm of paulownia biomass annually is required for the production of a thermic power of the district heating plant in the order of 5 MW (or 5,000 KW) corresponding to a consumption (combustion) of 1,195 Kg dm of paulownia biomass per hour.

1,195 Kg / hr x 4,500 Kcal / Kg (calorific value of paulownia) = 5,377,911 Kcal / hr

5,377,911Kcal / hr corresponding to 100%

X =? Heat which corresponds to 80% (efficiency)

X = 4,302,328.8 Kcal / hr. This is the really heat generated corresponding to the efficiency of 80% and it is equal to 5,003,608.4 Wh or 5.00360 MW or 5,003 KW.

Exploitation of hot water of the district heating plant during the summer period could become in a drier of agricultural products or more generally in agricultural and forest industries to meet their heating needs during the production process.



Conclusion

Fuzzy inference is a method that interprets the values in the input vector and based on user-defined rules, assigns values to the output vector. Using the editors and viewers in the Fuzzy Logic Toolbox, the rules set were built, the membership functions were defined and the behavior of the fuzzy inference system (FIS) was analyzed.

In this paper the annual production of heat at a district heating plant in relation to the cultivating area with paulownia and to the land's yield was estimated by the building a Mamdani-type fuzzy inference system using the Fuzzy Logic Toolbox Graphical User Interface (GUI) Tools of Matlab (Intelligent system). Data for this study were collected by research papers concerning the range of paulownia yield for various land categories (infertile rainfed land, fertile irrigated land). This industrial unit will contribute to the local development as it can provide jobs for a great part of the rural population for the cultivation of paulownia. The cultivation of paulownia is one of the new promising energy crops for district heating and it constitutes a way out from the problems that the agricultural sector faces nowadays.

The authors built a Mamdani-type fuzzy inference system, namely defined inputs and outputs, created membership functions, created rules and the authors simulated the results of Rule Viewer and Surface Viewer of the fuzzy inference system. The Surface Viewer shows a high value of annual production of heat for large cultivating area with paulownia and fertile irrigated lands and a satisfactory (medium) annual production of heat for satisfactory (medium) cultivating area with paulownia. By the Rule Viewer is shown that the input value for "cultivating area with paulownia" is 657 acres and the input value for "land's yield" is 16 tons dm/acre/year and they correspond to an output value for "annual production of heat" equal to 5,000 KW. This constitutes the ideal solution in the problem, which was found by using of the Fuzzy Logic Toolbox Graphical User Interface (GUI) Tools of Matlab. In other words, the district heating plant absorbing the paulownia's production of a cultivating area of 657 acres and having a mean land's yield in the order of 16 tons dm/acre/year would produce 5,000 KW of heat annually. The consumption (combustion) of 10,469 tons dm of paulownia biomass annually is required for the production of a thermic power of the district heating plant in the order of 5 MW (or 5,000 KW) to meet the needs for space heating and water heating of 500 homes. 657 acres cultivated with paulownia are required for district heating of these 500 dwellings. Such an area of land would offer a collateral occupation to a significant number of young farmers for the cultivation of paulownia which will probably be well subsidized, will provide economic motives to the planters, support the agricultural economy and sustain the population in the countryside.

References

- [1]. Yadav, N., Vaidya, B., Henderson, K., Lee, J., Stewart, W, Dhekney, S., Joshee, N. 2013. Review of Paulownia Biotechnology: A Short Rotation, Fast Growing Multipurpose Bioenergy Tree. *Am. J. Plant Sci.*, 4: 2070–2082.
- [2]. Zhu, C., Chao, X., Lu, G. and Y. Xiong. 1986. *Paulownia* in China: Cultivation and Utilization. Asian Network for Biological Sciences and International Development Research Centre
- [3]. Clatterbuck, W and D. Hodges. 2004. Tree Crops for Marginal Farmland- *Paulownia*. The University of Tennessee Extension, Knoxville, p. 32.
- [4]. Bergmann, B. 1998. Propagation method influences first year field survival and growth of Paulownia. *New Forest*, 16: 251-264.
- [5]. Flynn, H. and Holder, C. 2001. Useful wood of the world. Forest Products Society, 2nd Edition, Madison, WI, p. 618.
- [6]. Joshee, N. 2012. Paulownia. In Handbook of Bioenergy Crop Plants. (Kole, C., Joshi, C., Shonnard, D., eds), CRC Press, New York, pp. 671–686.
- [7]. Bain, R. and Overend, R. 2002. Biomass for heat and power. Forest Products Journal 52(2):12-19.
- [8]. Ghafghazi, S., Sowlati, T., Sokhansanj, S., Melin, S. (2010). A multicriteria approach to evaluate district heating system options. *Applied Energy*, 87, 1134-1140.
- [9]. Larsen, I. 2009. Renewable energy in district heating in Denmark. Available at: http://dbdh.dk/images/uploads/pdf-ren-energy/side4-5.pdf.
- [10]. Zerbe, J. 2008. Thermal energy, electricity, and transportation fuels from wood. *Forest Products Journal* 56(1):6-14.



- [11]. Jang, J. 1993. ANFIS: Adaptive-Network-based Fuzzy Inference Systems. IEEE Transactions on Systems, Man and Cybernetics, Vol. 23, No. 3, pp. 665-685.
- [12]. Negnevitsky, M. 2005. Artificial Intelligence. A Guide to Intelligent Systems. Second Edition. Addison-wesley, Pearson Education Limited, Essex, England.
- [13]. Sugeno, M. 1985. Industrial applications of fuzzy control. Elsevier Science Pub. Co.
- [14]. Jang, J. and T. Sun. 1997. Neuro-Fuzzy and Soft Computing: A Computational Approach to Learning and Machine Intelligence, Prentice Hall.
- [15]. Mamdani, E. and S. Assilian. 1975. An experiment in linguistic synthesis with a fuzzy logic controller. *International Journal of Man-Machine Studies*, Vol. 7, No. 1, pp. 1-13.
- [16]. Zadeh, L. 1973. Outline of a new approach to the analysis of complex systems and decision processes. *IEEE Transactions on Systems, Man and Cybernetics*, Vol. 3, No. 1, pp. 28-44.
- [17]. Nguyen, H. and Walker, E. 2006. A First Course in Fuzzy Logic. CRC Press Taylor and Francis Group, Boca Raton.
- [18]. Sivanandam, S., Sumathi, T. and Deepa, L. 2007. Introduction to Fuzzy Logic Using Matlab. Springer, Berlin Heidelberg.
- [19]. Dubois, D. and H. Prade. 1980. Fuzzy Sets and Systems: Theory and Applications, Academic Press, New York.
- [20]. Ross, T. 2010. Fuzzy Logic with Engineering Applications. Third Edition, Wiley, Chichester, UK.
- [21]. Berkan, R. and Trubatch, S. 1997. Fuzzy system design principles. Wiley-IEEE Press, New York.