# Available online www.jsaer.com

Journal of Scientific and Engineering Research, 2018, 5(3):133-142



**Research Article** 

ISSN: 2394-2630 CODEN(USA): JSERBR

# **Eucalypt for District Heating: A Fuzzy Inference System**

## Michael N. Tsatiris

Department of Forestry and Management of the Environment and Natural Resources, Democritus University of Thrace, Orestiada 68200, Greece

**Abstract** In this paper the annual heat's generation at a district heating plant in relation to the cultivating area with eucalypt and to the land's yield was estimated by the building a Mamdani-type fuzzy inference system using the Fuzzy Logic Toolbox Graphical User Interface (GUI) Tools of Matlab (Intelligent system). Data for this study were collected by research papers. This industrial unit will contribute to the local development as it can provide jobs for a great part of the rural population for the cultivation of eucalypt. The cultivation of eucalypt is one of the new promising energy crops for district heating and it constitutes a way out from the problems that the agricultural sector faces nowadays.

In this paper an ideal solution was estimated which is formulated as follows "the district heating plant absorbing the eucalypt's production of a cultivating area of 494.9 acres and having a mean land's yield in the order of 8.4 tons dm/acre/year would produce 2,000 KW of heat annually". 4,166 tons dm of eucalypt biomass should be consumed (burnt) annually for the production of a thermic power of the district heating plant in the order of 2 MW (or 2,000 KW) to meet the needs for space heating and water heating for a community of 200 dwellings. 494.9 acres cultivated with eucalypt are required for district heating of these dwellings. Such an area of land would offer a complementary occupation to a significant number of young farmers for the cultivation of eucalypt which will probably be well subsidized, will provide economic motives to the planters, support the agricultural economy and sustain the population in the countryside.

Keywords eucalypt, district heating plant, fuzzy logic, Mamdani-type FIS

### 1. Introduction

The authors believe that the establishment of a district heating industrial unit which will use eucalypt as a plant raw material will comprise respiration on local level because apart from the heat's production, the cultivation of eucalypt which will probably be well subsidized, will provide economic motives to the planters, support the agricultural economy and sustain the population in the countryside. In this paper the annual heat's generation at a district heating plant in relation to the cultivating area with eucalypt and to the land's yield was estimated by the building a Mamdani-type fuzzy inference system using the Fuzzy Logic Toolbox Graphical User Interface (GUI) Tools of Matlab (Intelligent system).

## Eucalypt (Eucalyptus spp.)

To mitigate climatic change caused by greenhouse gas emissions, the developed world is working to substitute fossil fuels with renewable energy sources. Short rotation forestry (SRF), i.e. fast-growing tree crops grown in carefully tended plantations for rotations shorter than 15 years have an important role to play, because of their numerous ecological benefits. This special type of forestry is concerned with maximization of wood biomass output per hectare for energy production. Highly productive pioneer species are willow, poplar and eucalypt



species as a short rotation coppice (SRC) system. It is assumed that for the SRC system the first harvest takes place after 5 years and subsequently every three years up to an age of 20–25 years (willows) and for poplars and eucalypts 7–10 years rotations are applied. Fertilization, annual weeding and mechanical harvesting are assumed. The density of SRC systems is assumed 9000–10000 stools per hectare [1].

The biomass produced from short rotation coppice (SRC) systems, such as willow, poplar and eucalypt may have a number of uses: as a fuel for electricity generation, district heating, cogeneration; for the production of charcoal; as a soil amendment for clay caps; or simply as a carbon sink for atmospheric  $CO_2$  [2]. The eucalypt's yield for the infertile rainfed lands ranges from 7.2-8.8 tons dm/acre/year, while for the fertile irrigated lands from 10-12 tons dm/acre/year [1, -5].

Eucalypts include some of over 700 species that are native to Australia and its northerly islands. *Eucalyptus* is the most valuable and widely planted hardwood in the world (18 million ha in 90 countries) [4]. Eucalypts have several characteristics that make them ideal for SRC systems, including high yields that can be obtained in a few years; case of vegetative propagation; a broad genetic base; a short breeding cycle; ability to resprout after multiple harvests; adaptability to a wide range of climates; drought, fire, insect resistance and tolerance of soil acidity and low fertility [3].

## **District Heating**

What is district heating?0

District heating systems provide multiple buildings or dwellings with heat and hot water from a central boiler house, or 'energy centre'. The system can provide heating or cooling which is transferred from the energy centre through a network of highly insulated pipes carrying the water to each building. Every building or apartment has a heat exchange unit including a heat meter to monitor how much heat is used.

Depending on the size and density of the network, there are a number of different energy sources that can be used for district heating, including biomass, geothermal heat, energy from waste, solar systems, heat pumps, waste heat from industrial processes, in addition to conventional boilers and cogeneration [6].

### Main Components of a District Heating System

Energy is transferred from the energy centre via the district heating pipework, then through two plate heat exchangers housed within the Hydraulic Interface Unit (HIU). The HIU is the equivalent of a domestic combination boiler, providing heat energy to the secondary circuits, domestic hot water & heating within the house.

## **Advantages of District Heating**

Compared to owning on-site boiler, conversion to district heating can benefit the user in a number of ways [7-8]:

- Energy Cost the ability to generate heat at low costs means district heating can contribute to the goal of reducing fuel poverty.
- Reliability systems are built with stand-by heating capacity to ensure that heat is always available.
- Tenant Comfort hot water district heating provides even heating that is easily controlled, particularly when compared to older heating systems.
- Reduced Investment In a new building, the owner avoids the cost of purchasing a boiler and associated facilities such as a flue.
- Energy Efficiency Conversion to district heating can result in substantial energy savings. The user pays only for the heat that is actually used.
- Domestic hot water can be generated instantaneously through a dedicated heat exchanger, saving the losses incurred with storage and eliminating the time delay in regeneration.

### **Disadvantages of District Heating**

- If you have an electric heating system or no central heating you will need to install a wet system (radiator or underfloor piping).
- Upheaval of laying the district heating pipes, although routes to minimise disturbance are available in most cases



Journal of Scientific and Engineering Research

- A reasonable amount of space is required for the central energy centre including fuel storage.
- Having to cross physical barriers, such as railways, major highways and waterways, can make district heating pipe work much more expensive and introduce delays in construction.

### **District Heating Examples from Europe**

Many European countries have long traditions of district heating. Over 100 years ago Denmark commissioned its first CHP plant using household waste to generate electricity with the surplus heat used for district heating. In 2005, Denmark had 430 cities- wide (public) district heating systems with 300 CHP units and 130 heat-only boilers. All the heat-only boilers and 15 of the CHPs are fueled by wood or straw. In addition, there are about 480 private (small) CHP and heat-only plants (for greenhouses, schools, etc.). Also, 60% of all houses and residential units in Denmark are supplied with district heating; 25% (or more than 600,000 houses) are heated by biomass- based district heating [7]. For many decades, oil was the primary fuel as district heating spread throughout the country. Renewable energy sources—wood, straw and biogas—became important fuels during the oil crises of the mid- and late-1970s. Climate policies became the key driver for renewables in the 1990s. Sweden has over 400 wood-fired district heating plants each with a capacity of over 5 MW. Wood fuel in district heating has increased six-fold since 1990 and in 2007 contributed nearly one-half of the feedstock for district heating. In 2007, district heating (as an "energy carrier") contributed about 12% of the total supply in Sweden. At the same time, district heating made up approximately 29% of the energy delivered to the residential and service sectors throughout the country (non-industrial). Renewable energy, as a share of total energy generation in Sweden, was nearly 44% in 2007 [9].

### Working with the Fuzzy Logic Toolbox

The Fuzzy Logic Toolbox provides apps to let you perform classical fuzzy system development and pattern recognition. In general, using the Fuzzy Logic Toolbox, you can [10-11]:

- Develop and analyze fuzzy inference systems
- Develop adaptive neurofuzzy inference systems
- Perform fuzzy clustering.

### What are Fuzzy Inference Systems?

Fuzzy inference is the process of formulating the mapping from a given input to an output using fuzzy logic. The mapping then provides a basis from which decisions can be made or patterns discerned. The process of fuzzy inference involves: Membership Functions, Logical Operations and If-Then Rules. Two types of fuzzy inference systems can be implemented in the Fuzzy Logic Toolbox: Mamdani-type and Sugeno-type. These two types of inference systems vary somewhat in the way outputs are determined [12-14].

Mamdani-type inference is a type of fuzzy inference in which the fuzzy sets from the consequent of each rule are combined through the aggregation operator and the resulting fuzzy set is defuzzified to yield the output of the system.

Sugeno-type inference is a type of fuzzy inference in which the consequent of each rule is a linear combination of the inputs. The output is a weighted linear combination of the consequents.

Mamdani's fuzzy inference method is the most commonly seen fuzzy methodology. Mamdani's method was among the first control systems built using fuzzy set theory. It was proposed in 1975 by Ebrahim Mamdani [12] as an attempt to control a steam engine and boiler combination by synthesizing a set of linguistic control rules obtained from experienced human operators. Mamdani's effort was based on Lotfi Zadeh's 1973 paper on fuzzy algorithms for complex systems and decision processes [15].

Mamdani-type inference expects the output membership functions to be fuzzy sets. After the aggregation process, there is a fuzzy set for each output variable that needs defuzzification. It is possible, and in many cases much more efficient, to use a single spike as the output membership function rather than a distributed fuzzy set. This type of output is sometimes known as a singleton output membership function, and it can be thought of as a pre-defuzzified fuzzy set. It enhances the efficiency of the defuzzification process because it greatly simplifies the computation required by the more general Mamdani method, which finds the centroid of a two-dimensional



function. Rather than integrating across the two-dimensional function to find the centroid, the weighted average of a few data points is used. In general, Sugeno-type systems can be used to model any inference system in which the output membership functions are either linear or constant [16-17].

Fuzzy inference systems have been successfully applied in fields such as automatic control, data classification, decision analysis, expert systems and computer vision. Because of their multidisciplinary nature, fuzzy inference systems are associated with a number of names, such as fuzzy-rule-based systems, fuzzy expert systems, fuzzy modeling, fuzzy associative memory, fuzzy logic controllers, and simply (and ambiguously) fuzzy systems [18-19].

### 2. Methodology

# Fuzzy Logic Toolbox Graphical User Interface (GUI) Tools to build a Mamdani-type fuzzy inference system

The Fuzzy Logic Toolbox Graphical User Interface (GUI) Tools were used in this paper to build a Mamdanitype fuzzy inference system (FIS). The following GUI tools were used to build, edit and view the fuzzy inference system:

<u>Fuzzy Inference System (FIS) Editor</u> to handle the high-level issues for the system—How many input and output variables? What are their names? Fuzzy Logic Toolbox software does not limit the number of inputs. However, the number of inputs may be limited by the available memory of the machine. If the number of inputs is too large or the number of membership functions is too big, then it may also be difficult to analyze the FIS using the other tools.

<u>Membership Function Editor</u> to define the shapes of all the membership functions associated with the input and output variables of the FIS.

Rule Editor to edit the list of rules that defines the behavior of the system using full English-like syntax.

<u>Rule Viewer</u> to view the fuzzy inference diagram. Rule Viewer is used as a diagnostic to see, for example, which rules are active or how individual membership function shapes influence the results. Rule Viewer lets you view the detailed behavior of a FIS to help diagnose the behavior of specific rules or study the effect of changing input variables.

<u>Surface Viewer</u> to view the dependency of one of the outputs on any one or two of the inputs. It generates and plots an output surface map for the system. Surface Viewer generates a 3-D surface from two input variables and the output variable of a FIS.

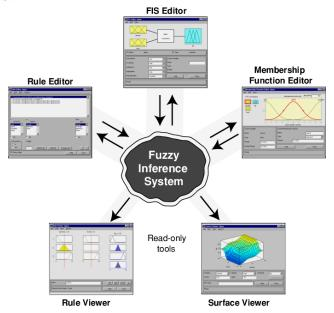


Figure 1: A Mamdani-type fuzzy inference system using the Fuzzy Logic Toolbox Graphical User Interface (GUI) Tools. The Membership Function Editor (top right), FIS Editor (center), Rule Editor (top left), Rule Viewer (bottom left) and Surface Viewer (bottom right).



### The Problem

Given two sets of numbers, the first one between 0 and 640 acres and the second one between 0 and 12 tons dm/acre/year that respectively represent the cultivating area with eucalypt and the land's yield. What should the annual heat's generation be? In this paper the annual heat's generation at a district heating plant in relation to the cultivating area with eucalypt and to the land's yield was estimated by the building a Mamdani-type fuzzy inference system using the Fuzzy Logic Toolbox Graphical User Interface (GUI) Tools of Matlab (Intelligent system). Data for this study were collected by research papers concerning the range of eucalypt yield for various land categories (infertile rainfed land, fertile irrigated land).

### 3. Results & Discussion

## **Building of a Mamdani-type Fuzzy Inference System**

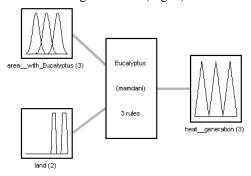
## **Fuzzy Approach**

The following 3 rules were set:

- If cultivating area with eucalypt is small and land is infertile rainfed, then the annual heat's generation is low:
- If cultivating area with eucalypt is satisfactory, then the annual heat's generation is satisfactory;
- If cultivating area with eucalypt is large or land is fertile irrigated, then the annual heat's generation is high. The four basic steps for building and simulating of a fuzzy logic system are the following [11, 17, 20]:
  - a) Defining inputs and outputs;
  - b) Creating membership functions;
  - c) Creating rules;
  - d) Simulating the results of a fuzzy logic system.

## 1<sup>st</sup> Step-defining Inputs and Outputs

The Mamdani-type fuzzy inference system was selected in the FIS Editor. This problem has 2 input variables and 1 output variable. The input 1 variable is the "cultivating area with eucalypt". The input 2 variable is the "land's yield". The output variable is the "annual heat's generation" (Fig. 2).



System Eucalyptus: 2 inputs, 1 outputs, 3 rules

Figure 2: Defining inputs and outputs

## 2<sup>nd</sup> Step-creating Membership Functions

The membership functions for the 3 variables were defined, namely for the variables: "cultivating area with eucalypt", "land's yield", "annual heat's generation". The gaussmf was selected as a type of membership function for the input 1 variable "cultivating area with eucalypt". The number of membership functions is 3 (small, satisfactory, large). The range of "cultivating area with eucalypt" is between 0 and 640 acres (Fig. 3).

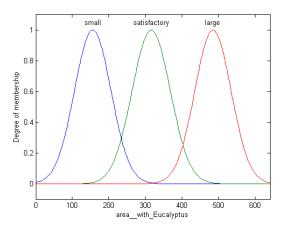


Figure 3: The three membership functions (small, satisfactory, large) for the input 1 variable "cultivating area with eucalypt"

The trapmf (trapezoid membership function) was selected as a type of membership function for the input 2 variable "land's yield". The number of membership functions is 2 (infertile rainfed, fertile irrigated). The range of "land's yield" is between 0 and 12 tons dm/acre/year (Fig. 4).

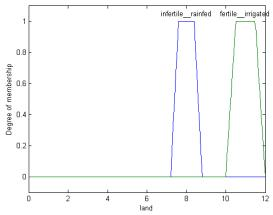


Figure 4: The two membership functions (infertile rainfed, fertile irrigated) for the input 2 variable "land's yield"

The trimf (triangular membership function) was selected as a type of membership function for the output variable "annual heat's generation". The number of membership functions is 3 (low, satisfactory, high). The range of "annual heat generation" is between 0 and 2,400 KW of heat/year (Fig. 5).

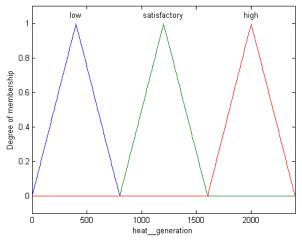


Figure 5: The three membership functions (low, satisfactory, high) for the output variable "annual heat's generation"



## 3<sup>rd</sup> Step-creating Rules

Rule statements are constructed automatically in the Rule Editor. The 3 rules of fuzzy approach were added in the Rule Editor (Fig. 6).

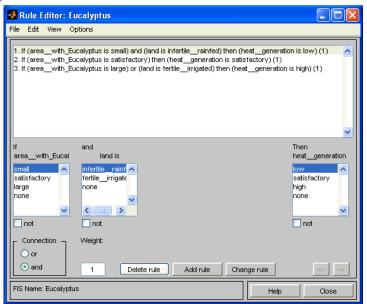


Figure 6: The rule editor: the three rules are appeared in the up part of this window

## 4<sup>th</sup> Step-simulating the Results of a Fuzzy Logic System

The results of Rule Viewer (Fig. 7) and Surface Viewer (Fig. 8) of a Mamdani-type fuzzy inference system are simulated and analyzed.

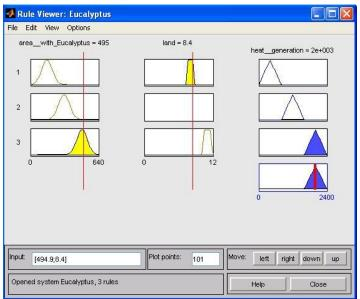


Figure 7: The rule viewer

In the Rule Viewer (Fig. 7), each column shows a set of membership functions for a particular variable. 3 membership functions for "cultivating area with eucalypt" input 1 variable, 2 membership functions for "land's yield" input 2 variable and 3 membership functions for "annual heat's generation" output variable are presented in Fig. 7.

Each membership function in this set is associated with a particular rule and maps input variable values "cultivating area with eucalypt" and "land's yield" to rule input values. In other words, the number of rows here is the number of rules that the authors have. The first row corresponds to the first rule, the second row corresponds to the second rule and the third row corresponds to the third rule. The plots in the output column



show how the rules are applied to the output variable. The bottom right plot shows how the output of each rule is combined to make an aggregated output and a defuzzified value. The red line provides the defuzzified value for the annual heat's generation. The input value for "cultivating area with eucalypt" is 494.9 acres and the input value for "land's yield" is 8.4 tons dm/acre/year and they correspond to an output value for "annual heat's generation" equal to 2,000 KW of heat annually.

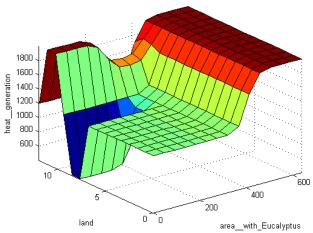


Figure 8: The surface viewer: annual heat's generation as it is affected by the cultivating area with eucalypt and land's yield

The Surface Viewer (Fig. 8) displays a surface that represents a mapping from the "cultivating area with eucalypt" and the "land's yield" to the "annual heat's generation". This shows a high value of annual heat generation for large cultivating area with eucalypt and fertile irrigated lands, a low value of annual heat generation for a small cultivating area with eucalypt and infertile rainfed lands as well as a large flat area in the middle corresponding to a satisfactory (medium) annual heat's generation for satisfactory (medium) cultivating area with eucalypt.

## District heating plant 2MW fuelled with eucalypt to meet the heating needs of 200 residences

Provided that the district heating plant operates throughout the year and 24 hours / 24 hours, 4,166 tons dm of eucalypt biomass should be consumed (burnt) annually to meet the needs for space heating and water heating for a community of 200 homes (20,000 m²), where the heating consumers's power is 2 MW (or 2,000 KW). 494.9 acres cultivated with eucalypt are required for district heating of these 200 dwellings. 8.4 tons dm / acre / year were taken as the mean yield of eucalypt. According to Bain and Overend (2002) 10 KW / residence are required for district heating. The consumption (combustion) of 4,166 tons dm of eucalypt biomass annually is required for the production of a thermic power of the district heating plant in the order of 2 MW (or 2,000 KW) corresponding to a consumption (combustion) of 475.57 Kg dm of eucalypt biomass per hour.

475.57 Kg / hr x 4,520 Kcal / Kg (calorific value of eucalypt) = 2,149,613.1 Kcal / hr

2,149,613.1 Kcal / hr corresponding to 100%

X =? Heat which corresponds to 80% (efficiency)

X = 1,719,690.5 Kcal / hr. This is the really heat generated corresponding to the efficiency of 80% and it is equal to 2,000,000 Wh or 2 MW or 2,000 KW.

Exploitation of hot water of the district heating plant during the summer period could become in a drier of agricultural products or more generally in agricultural and forest industries to meet their heating needs during the production process.

### 4. Conclusion

Fuzzy inference is a method that interprets the values in the input vector and based on user-defined rules, assigns values to the output vector. Using the editors and viewers in the Fuzzy Logic Toolbox, the rules set were built, the membership functions were defined and the behavior of the fuzzy inference system (FIS) was analyzed. In this paper the annual heat's generation at a district heating plant in relation to the cultivating area with eucalypt



and to the land's yield was estimated by the building a Mamdani-type fuzzy inference system using the Fuzzy Logic Toolbox Graphical User Interface (GUI) Tools of Matlab (Intelligent system). Data for this study were collected by research papers concerning the range of eucalypt yield for various land categories (infertile rainfed land, fertile irrigated land). This industrial unit will contribute to the local development as it can provide jobs for a great part of the rural population for the cultivation of eucalypt. The cultivation of eucalypt is one of the new promising energy crops for district heating and it constitutes a way out from the problems that the agricultural sector faces nowadays.

The authors built a Mamdani-type fuzzy inference system, namely defined inputs and outputs, created membership functions, created rules and the authors simulated the results of Rule Viewer and Surface Viewer of the fuzzy inference system. The Surface Viewer shows a high value of annual heat's generation for large cultivating area with eucalypt and fertile irrigated lands and a satisfactory (medium) annual heat's generation for satisfactory (medium) cultivating area with eucalypt. By the Rule Viewer is shown that the input value for "cultivating area with eucalypt" is 494.9 acres and the input value for "land's yield" is 8.4 tons dm/acre/year and they correspond to an output value for "annual heat's generation" equal to 2,000 KW of heat annually. This constitutes the ideal solution in the problem, which was found by using of the Fuzzy Logic Toolbox Graphical User Interface (GUI) Tools of Matlab. In other words, the district heating plant absorbing the eucalypt's production of a cultivating area of 494.9 acres and having a mean land's yield in the order of 8.4 tons dm/acre/year would produce 2,000 KW of heat annually, 4,166 tons dm of eucalypt biomass should be consumed (burnt) annually for the production of a thermic power of the district heating plant in the order of 2 MW (or 2,000 KW) to meet the needs for space heating and water heating for a community of 200 dwellings. 494.9 acres cultivated with eucalypt are required for district heating of these dwellings. Such an area of land would offer a collateral occupation to a significant number of young farmers for the cultivation of eucalypt which will probably be well subsidized, will provide economic motives to the planters, support the agricultural economy and sustain the population in the countryside.

### References

- [1]. Pereira, J., Pardos, J., Boudet, A., Mitchell, O., Mughini, G., Kyritsis, S., Dalianis, C., 1996. Eucalypt plantations for production of raw-material for industry and energy in Europe. In: Chartier, P., Ferrero, G.L., Henius, U.M., Hultberg, S., Sachau, J., Wiinblad, M. (Eds.), Proceedings of the Ninth European Bioenergy Conference on Biomass for Energy and the Environment, Copenhagen, Denmark, 24–27 June 1996. Pergamon, New York, pp. 84–89.
- [2]. Pereira, J., Linder, S., Araujo, M., Tome, M., Madeira, M., Ericsson, T., 1994. Biomass production with optimized nutrition in Eucalyptus globulus plantations. In: Pereira, J. (Ed.), Eucalyptus for Biomass Production, pp. 13–30.
- [3]. Campinhos, P., Edgard, J., Ikemori, E Yara, K. 1983. Production of vegetative propagules of Eucalyptus spp. by rooting of cuttings. In: Proceedings of the 2nd symposium on planted forests in the neotropics: a source of energy. IUFRO Working Party 51.07-09, Vicosa, Brazil; 1983 February 6-13; pp. 60-67.
- [4]. Poore, M. and Fries, C. 1985. The ecological effects of eucalyptus. FAO Forestry Paper 59. Rome, Italy: Food and Agriculture Organization of the United Nations; 87 p.
- [5]. Hillis, W., 1990. Fast growing eucalyptus and some of their characteristics. In: Werner, D., Muller, P. (Eds.), Fast Growing Trees and Nitrogen Fixing Trees. Gustav Fischer Verlag, Stuttgart, New York, pp. 184–193.
- [6]. Bain, R. and Overend, R. 2002. Biomass for heat and power. Forest Products Journal 52(2):12-19.
- [7]. Larsen, I. 2009. Renewable energy in district heating in Denmark. Available at: http://dbdh.dk/images/uploads/pdf-ren-energy/side4-5.pdf.
- [8]. Ghafghazi, S., Sowlati, T., Sokhansanj, S., Melin, S. (2010). A multicriteria approach to evaluate district heating system options. Applied Energy, 87, 1134-1140.
- [9]. Zerbe, J. 2008. Thermal energy, electricity, and transportation fuels from wood. Forest Products Journal 56(1):6-14.



- [10]. Jang, J. 1993. ANFIS: Adaptive-Network-based Fuzzy Inference Systems. IEEE Transactions on Systems, Man and Cybernetics, Vol. 23, No. 3, pp. 665-685.
- [11]. Negnevitsky, M. 2005. Artificial Intelligence. A Guide to Intelligent Systems. Second Edition. Addisonwesley, Pearson Education Limited, Essex, England.
- [12]. Mamdani, E. and S. Assilian. 1975. An experiment in linguistic synthesis with a fuzzy logic controller. International Journal of Man-Machine Studies, Vol. 7, No. 1, pp. 1-13.
- [13]. Sugeno, M. 1985. Industrial applications of fuzzy control. Elsevier Science Pub. Co.
- [14]. Jang, J. and T. Sun. 1997. Neuro-Fuzzy and Soft Computing: A Computational Approach to Learning and Machine Intelligence, Prentice Hall.
- [15]. Zadeh, L. 1973. Outline of a new approach to the analysis of complex systems and decision processes. IEEE Transactions on Systems, Man and Cybernetics, Vol. 3, No. 1, pp. 28-44.
- [16]. Nguyen, H. and Walker, E. 2006. A First Course in Fuzzy Logic. CRC Press Taylor and Francis Group, Boca Raton.
- [17]. Sivanandam, S., Sumathi, T. and Deepa, L. 2007. Introduction to Fuzzy Logic Using Matlab. Springer, Berlin Heidelberg.
- [18]. Dubois, D. and H. Prade. 1980. Fuzzy Sets and Systems: Theory and Applications, Academic Press, New York.
- [19]. Ross, T. 2010. Fuzzy Logic with Engineering Applications. Third Edition, Wiley, Chichester, UK.
- [20]. Berkan, R. and Trubatch, S. 1997. Fuzzy system design principles. Wiley-IEEE Press, New York.