Journal of Scientific and Engineering Research, 2017, 4(12):450-462



Research Article

ISSN: 2394-2630 CODEN(USA): JSERBR

Propylene Glycol as a Quality Improver for Portland and Portland-Limestone Cements

Eisa E. Hekal, F.S. Hashem*, M. Abdel Wahab

Chemistry Department, Faculty of Science, Ain Shams University, Cairo, Egypt *Corresponding Author: f_s_hashem@ymail.com

Highlights

-Propylene glycol was tested as quality improvers for mortar specimens made from OPC and PLC.

-Presence of PG improves the grindability index, reduce the water demand and the initial and final setting times of both OPC and PLC mortar specimens.

-Beside it enhances the mechanical properties especially in the early stages of hydration

Abstract The performance of propylene glycol (PG) on the grindability, setting and hardening of Portland (OPC) and Portland-Limestone cements (PLC) was studied. Propylene glycol was added to OPC clinker with percentage ratios; 0, 0.03, 0.04 and 0.05 wt.% of the OPC clinker. PLC was made by replacing 5 and 10 wt. % of OPC with limestone. PG offers better grinding aid performance with higher Blaine areas. Besides, presence of PG shows higher water of consistency and lower initial and final setting times. The mechanical properties of mortar specimens made from OPC and PLC admixed with PG were improved especially in the first 7 days. This explained due to increase in the cement fineness which leads to an increase in the degree of cement hydration, as well as to improvement in the interfacial transition zone between the cement paste and sand particles, thus resulting in an enhancement in the strength. DTA and SEM results confirmed the improved properties achieved due to admixing OPC or PLC with PG.

Keywords limestone, propylene glycol, grindability index, setting, hardening

Introduction

Cement production has been much increased all over the word since the early 1950s, especially in developing countries [1]. This industry is considered as a one of the top high energy consumption industries [2]. A considerable part of this energy consumption is consumed during clinker grinding. During cement milling, the cement particles could coat the milling walls, seal the armor plating and agglomerate forming small plates which absorb the impact.

Grinding aids in most cases are organic based compounds that are used to reduce the energy required for grinding the clinker into a given fineness which increases the efficiency of the cement mill. Grinding in generally are classified according to their structures into glycols, alkanol amines and phenol type compounds [3,4]. In addition to increase the efficiency of cement mill, grinding aids could effects on the fresh cement paste properties and so they could improve the strength development of the setting concrete. Grinding aids that provides these "extra" properties are called quality improvers or the name performance enhancer as we also may like to use [5-7].

Recently, different parameters were employed in order to study in the characterization of the performance of grinding aids [8-10]. Effective GAs are those which have significant effects on physicochemical and mechanical properties of cement. Researchers and companies led to design an effective grinding aid based on an optimum



combination of raw materials, some of which are obtained from byproducts of other industrial processes, providing an excellent cost advantage [11].

Portland limestone cement (PLC) can be produced by mixing Portland cement and limestone or inter-grinding with Portland cement clinker. Limestone is also provided for more than 25 countries to use of between 1% and 5% in their Portland cements. Many countries also allow up to 35% replacement of Portland cement by limestone. Presence of limestone in the binding system determines the acceleration of the cement during the initial hydration, especially of the tricalcium silicate [12]. Beside, limestone particles can fill the gaps between the clinker particles, reducing the water demand and densifying the structure of the hardened cement paste [13,14]. When cements were dry blended with 5% limestone, the specific surface increased from 395 to 486 m²/kg and the 45 μ m residue decreased from 12.0% to 10.8% [15]. Permeability is also reduced by use of limestone, probably due a reduction in the connectivity of the pores rather than to their volume. The improvement of pore structure attributed to the nucleation effect of the fine particles of CaCO₃[16].

The object of this study is to evaluate the performance of propylene glycol (PG) as sustainable quality improvers for OPC and PLC cements. The effect of addition of (PG) on the grindability. Setting times and the mechanical properties of OPC and OPC-limestone cement were also investigated. Microstructure and phase composition were studied

2. Experimental

2.1. Materials

Industrial clinker used for the production of ordinary type I Portland cement (OPC-I, 42.5N). Limestone with CaCO₃ content higher than 75% was used in our study. The chemical oxide composition of OPC clinker and lime stone theoretical phase ratios calculated by Bogue formulae are presented in Table 1. Propylene glycol provided from Aldrich-sigma was used as grinding aids. Commercial grinding aids (CG) was used as reference grinding aids used in market.

Oxides	Portland Cement	Limestone
SiO ₂	19.78	3.63
Al_2O_3	4.55	0.40
Fe_2O_3	3.28	0.25
CaO	61.84	50.1
MgO	1.91	0.96
SO_3	2.54	0.18
Cl	0.06	0.07
K ₂ O	0.21	0.03
Na ₂ O	0.24	0.34
L.O.I	4.1	42.4
Total (sum)	98.51	98.36

Table 1: Chemical oxide composition of OPC and limestone

2.2. Preparation of dry mixes

During the grinding of OPC clinker, the grinding aids are added with the ratios 0, 0.03, 0.04 and 0.05 wt.% of the clinker. OPC-limestone blended cement (PLC) are prepared by replacement 5 and 10 wt.% of OPC by limestone. Two percentage of the grinding aids are added to PLC, 0.03 and 0.04 wt.%, during the grinding process. A constant 5% of gypsum by weight of clinker has been added to each cement mixture. To compare the grindability of the different dry mixes, all the dry mixes were grinded for 45 minutes and the Blain surface area was measured.

2.3. Preparation of cement mortar specimens

Standard mortar mixtures have been prepared by using OPC and PLC. Mortar mixtures with sand: cement: water ratios of 3:1:0.5 (by weight) were prepared using automatic mixer. Table 2 shows the mixes composition and their notation used in this study. The freshly prepared mortar was placed in stainless steel moulds

 $(40 \times 40 \times 160 \text{ mm})$ in two approximately equal layers. Each layer was compacted and pressed until homogeneous specimen was obtained. The moulds were then vigorously vibrated (by a Jolting apparatus) for a few minutes to remove air bubbles and to give a better compaction of the mortar. The surface of the mortar was smoothed by the aid of thin edged trowel. Mortar specimens after molding were cured in a humidity chamber at about 100 % relative humidity at constant temperature of $23 \pm 1^{\circ}$ C for 1 day. After the first day, the specimens were demoulded and cured in tap water till the time of testing for compressive strength at 2,7,28 and 90 days.

Table 2: Mix compositions (mass %) and their notations				
CG	PG	limestone	cement	MIX name
0	0	-	100	M0
-	0.03	-	100	MP1
-	0.04	-	100	MP2
-	0.05	-	100	MP3
0.03	-	-	100	MC1
0.04	-	-	100	MC2
0.05	-	-	100	MC3
-	-	5	95	L5
-	-	10	90	L10
-	0.03	5	95	L5P1
-	0.04	5	95	L5P2
0.03	-	5	95	L5C1
0.04	-	5	95	L5C2
-	0.03	10	90	L10P1
-	0.04	10	90	L10P2
0.03		10	90	L10C1
0.04		10	90	L10C2

2.4. Techniques

The effectiveness of PG and the commercial grinding aid (CG) on the grindability of OPC clinker or OPClimestone blended cement was evaluated through measuring the grindability index (G.I.). This calculated by using equation 1:

 $G.I = \frac{(BS) aids}{(BS) control} \dots \dots \dots 1$

Where: $(BS)_{aids}$ is the Blaine surface area for OPC clinker or OPC-limestone blended cement in presence of definite concentration of the used grinding aid.

And: (BS)_{control} is the Blaine surface area for OPC clinker or OPC-limestone blended cement in absence of grinding aid.

The standard water of consistency and setting times for each hardened cement pastes were determined according to ASTM C187 and C191 test methods respectively [17, 18].

A set of three mortar specimens were used for the determination of compressive strength as described by ASTM Specifications [19]. This was accomplished using a "Ton-industrial machine" for maximum load of 60 tons. The resulting crushed specimens were ground, and the hydration reaction was stopped by stirring about 10 grams of the ground sample with 100 ml of a mixture of acetone and methanol (1:1 by volume) using a magnetic stirrer for at least one hour and then the solvent mixture was removed by decantation and filtration. Finally, the sample was dried at 80°C in the dryer overnight.

To evaluate the effect of the grinding aids on the mechanical properties of hardened mortar pastes, the relative compressive strengths were calculated using equation 2:

Where: $(C.S)_G$ is the compressive strength of mortar specimens admixed with grinding aid (GA) after a certain period of hardening t; and, (C.S.) is the compressive strength of mortar in absence of GA after the same hardening time .

The phase compositions and microstructure of the formed hydrates are tested on the dried samples using differential thermal analysis (DTA) and Scanning electron microscope (SEM).

3. Results and Discussion

3.1. Blaine area and grindability index

Table 3 shows the Blaine area and the grindability index (GI) values of the dry mixes prepared from OPC and OPC-limestone blended cement (PLC) in presence of different dosage of propylene glycol (PG) and commercial grinding aid (CG) after grinding for 45 minutes. For OPC mixes, presence of grinding aids shows higher values of Blaine areas than the control mix. Beside, PG offers better grinding aid performance than the commercial grinding aid (CG). Moreover, GI values for PG increase by increasing the dose of PG from 0.03 to 0.05 while the commercial grinding aid (CG) does not show an increase in values of GI after 0.04 dose. Cement particles possess positive and negative charges when it ground into smaller particles. These charges make agglomeration of the cement particles and they become easier to adhere on the ball mill surface. Propylene glycol (PG) absorbed on the cement particles and ball mill surface via the hydroxyl groups which neutralize these electrostatic surface charge. Besides, the alkyl part of PG shield the surface charge of cement particle which reduces the adhesive forces leading to prevention of aggregation of the powder and coating on balls mill [20]. This makes the ball mill getting the higher capability to produce finer particles [2]. The increase in the GI values by increasing PG dose could be related to the monolayer coverage of the solid surface [21, 22]. For commercial grinding aids (CG) the unchanged GI values after 0.04 dose is attributed to the formation of multimolecular layers on the solid surfaces at excessive dose. Multimolcular layers of GAs can lead to the formation of capillary forces that favor agglomeration.

Table 3: Blaine area and the	the Grindability	index (GI) of	various mixes
------------------------------	------------------	---------------	---------------

Mix	Blaine area (cm ² /g)	GI
M0	4096	1
MP1	4348	1.06
MP2	4427	1.08
MP3	4465	1.09
MC1	4321	1.055
MC2	4315	1.054
MC3	4102	1.01
L5	4448	1
L10	4698	1
L5P1	4762	1.076
L5P2	5012	1.127
L5C1	5714	1.22
L5C2	6216	1.32
L10P1	4705	1.05
L10P2	4805	1.08
L10C1	5606	1.17
L10C2	5656	1.21

As indicated from the values of Blaine area, L5 and L10 mixed shows higher Blaine areas then P0 mix. Replacement of OPC by 10 % limestone (mix L10) shows higher Blaine area than 5% replacement (mix L5). In general, limestone particles are softer than clinker particles [23]. These soft limestone particles tend to stick to the surfaces of the mill and grinding balls. Adhesion of limestone particles on the surfaces of balls increase the fracture and grinding efficiency of the mill. The combination effect of blending OPC by limestone and presence of grinding aids results in an enhancement in grindability index (GI), show table 3. The highest GI values recorded were 1.22 and 1.32 for L5P2 and L10P2 mixes respectively.

3.2. Standard Water of consistency

Fig.1-a shows the standard water of consistency of OPC pastes admixed with 0, 0.03, 0.04 and 0.05 wt.% grinding aids. Higher water: cement ratio for normal consistency are observed in OPC pastes containing grinding aids (CG and PG). This could be related to the increase in the cement fineness as a result of presence of grinding aids. Increasing the finesses of cement requires higher amounts of water for proper lubrication [2]. PG shows higher water of consistency for OPC pastes compared to the commercial grinding aid (CG) Increasing the dose of PG in the OPC paste increases the standard water of consistency while this not observed for CG.

L5 and L10 pastes showed lower standard water of consistency than M0 paste. The finesses and the smooth surface of the limestone particles reduce the friction between particles and, therefore, favor their mobility in pastes leading to higher fluidity. The "packaging" effect of particles leads also to the decrease of amount of water needed for a good workability of the system [24]. Presence of grinding aids (CG and PG) in Portland-lime stone pastes leads to increase the standard water of consistency, Fig.1-b.

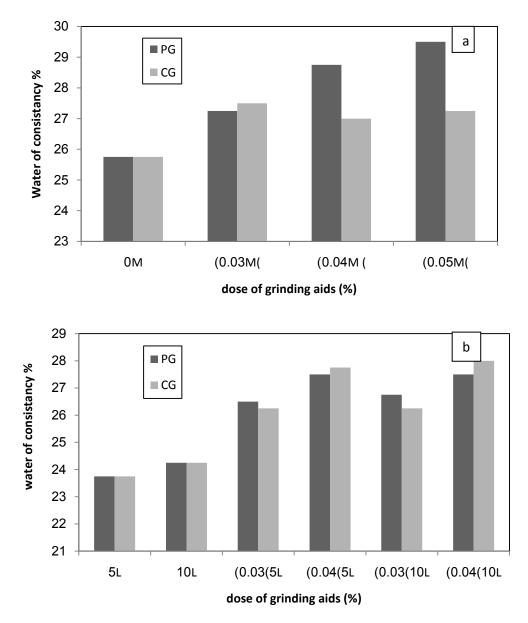


Figure 1: Water of consistency of mixes admixed with various dose of propylene glycol (PG) and commercial grinding aids (MA). a) OPC mixes b) PLC mixes

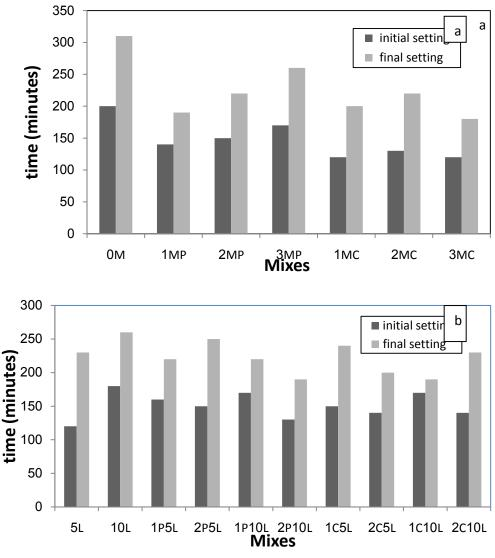
Journal of Scientific and Engineering Research

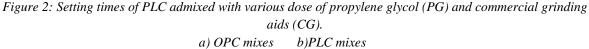
3.3. Setting times

Increasing the standard water of consistency in Portland cement pastes admixed with grinding aids leads to reduce the initial and final setting times, Fig.2-a. The initial and final setting times for Portland cement pastes admixed with propylene glycol were longer than those obtained for commercial grinding aid. This related to the increasing the finesses of the cement as a results of presence of grinding aids. This increases the initial rate of Portland cement hydration which fasts its hardness and stiffens.

Blending of Portland cement by 5 and 10 wt.% limestone (mixes L5 and L10 respectively) reduces both the initial and final setting times compared to neat M0 pastes. L5 paste shows shorter times for initial and final setting than L10 paste, Fig.2-b. This could be related to the nucleation effect formed by limestone particles inside the cement pastes which favorable the growth of the hydration products on it leading to acceleration of the hydration reaction [25].

Again, presence of grinding aids in Portland- limestone pastes results in reducing of both initial and final setting times compared to L5 and L10 pastes, show Fig.2-b. This observed for propylene glycol and commercial grinding aids. The least setting time was recorded for L10P paste which showed a reduction by about 40% for both initial and final setting times compared to L10 paste.





Journal of Scientific and Engineering Research

3.4. Compressive strength of mortar specimens:

The variation of the compressive strength values for mortar specimens made from OPC, sand and admixed with PG and commercial grinding aids after 2, 7, 28 and 90 days are shown in Fig.3 and 4 respectively. The control mortar paste, M0, shows three stages of strength development with increasing the hydration ages up to 90 days. A rapid increase in the compressive strength values is noticed during the first 7 days of hydration which represent the acceleration stage. This is followed by a continuous and gradual increase up to 28 days. A slow increase in the compressive strength values noticed during the hydration period from 28 to 90 days. Mortar specimens admixed with propylene glycol or commercial grinding aid, showed the same trend of variation of compressive strength values with the hydration ages but with relatively higher values.

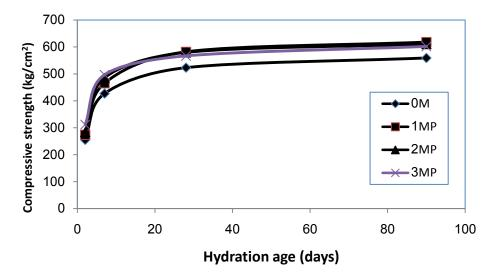


Figure 3: Compressive strength of OPC mortar admixed with propylene glycol at various hydration ages

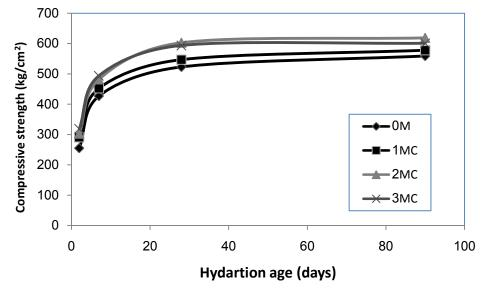


Figure 4: Compressive strength of OPC mortar admixed with commercial grinding aid at various hydration ages

The increase in the compressive strength values due to presence of grinding aids were evaluated via calculation of relative compressive strength which showed in table 4. According to the values of the relative strength both the commercial grinding aid (M) and propylene glycol (PG) showed an increase in the relative strength values at all the hydration ages indicating the presence of the grinding aids causes an enhancement in the mechanical properties of hardened mortar. Moreover, the values of the relative strength increase with increasing the dose of

the grinding aid which is more notable at early hydration ages, up to 7 days, than the later ages. The improvement in relative strength due to presence of GAs may be attributed to increasing the cement fineness which leads to an increase in the degree of cement hydration, as well as to improvement in the interfacial transition zone between the cement paste and sand particles, thus resulting in increased strength [26]. Jolicoeur et demonstrated that PG behave as accelerators for both silicates and aluminates phase and this accelerating effect of PG was mainly predominate at the early ages of the hydration [27].

Mix	Relative compressive strength (%)			
	2	7	28	90
MP1	107.5	108.9	111.3	110.5
MP2	111.4	114.1	110.9	109.3
MP3	122.4	115.6	108.4	107.7
MC1	114.1	105.9	104.6	103.5
MC2	118.8	112.9	115.3	110.7
MC3	125.1	115.6	113.8	107.5
L5P1	115.6	113.8	105.2	98.5
L5P2	114.4	112.65	98.5	101.5
L10P1	137.9	118	118	108.6
L10P2	124	117	105	105.6
L5C1	110	111.1	105.2	106.8
L5C2	122.9	120.3	109.6	109
L10C1	119.2	116.5	106	101
L10C2	124.4	120.9	100	107

Table 4: Relative compressive strength of different mixes

Fig. 5 shows the variation of the compressive strength values with the hydration ages for mortar specimens made from limestone cement (mixes PCL5 and PCL10 respectively). These mortar specimens showed lower values of the compressive strength than the mortar specimens made by OPC although the former showed higher Blaine areas and shorter setting times. This could be related to the dilution effect occurs via blending OPC by limestone and formation of calcium carbo-aluminate hydrates which have low mechanical properties.

Admixing PCL mortars with 0.03 and 0.04 wt.% propylene glycol or commercial grinding aids, mixes PGL and ML show an enhancement in the compressive strength values at all the hydration ages, Figs 8 and 9 respectively. This enhancement in the compressive strength values was more obvious at early hydration ages (at acceleration stages) and for mortar blended with 10% limestone, mixes PGL10 and ML10, than 5% limestone, mixes PGL5 and ML5. According to the values relative strength showed in table 4, increasing the dose of PG from 0.03 to 0.04 wt.% in all limestone blended cement has negative effect on the compressive strength value. While as, increasing the dose of commercial grinding aids (M) leads to increase the values of the compressive strength at all the hydration ages.

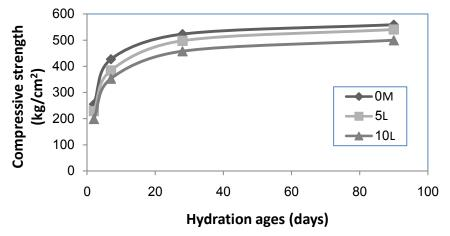


Figure 5: Compressive strength of PLC mortar at various hydration ages



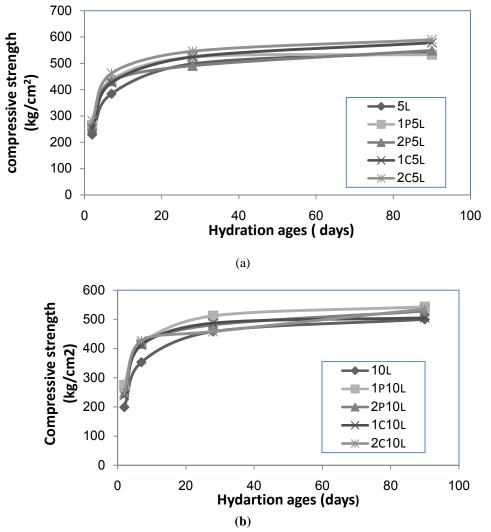
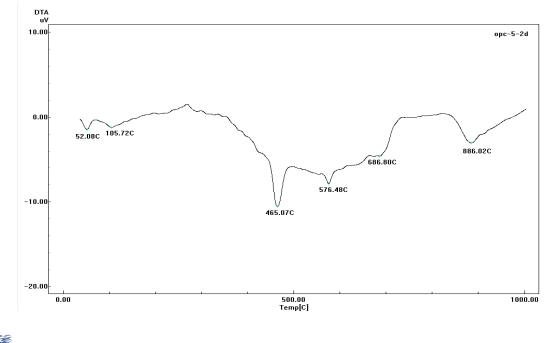


Figure 6: Compressive strength of PLC mortar admixed with grinding aids at various hydration ages a) mortar with 5% limestone, b) mortar with 10% limestone



Journal of Scientific and Engineering Research

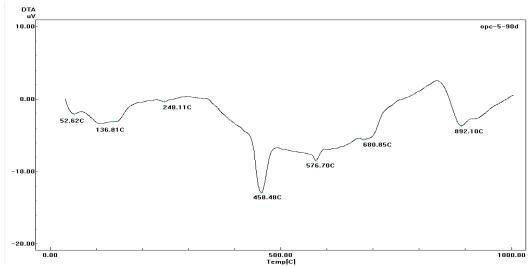


Figure 7: DTA curves of mortar specimens made from OPC- 5%limestone mix L5 after a) days b) 90 days

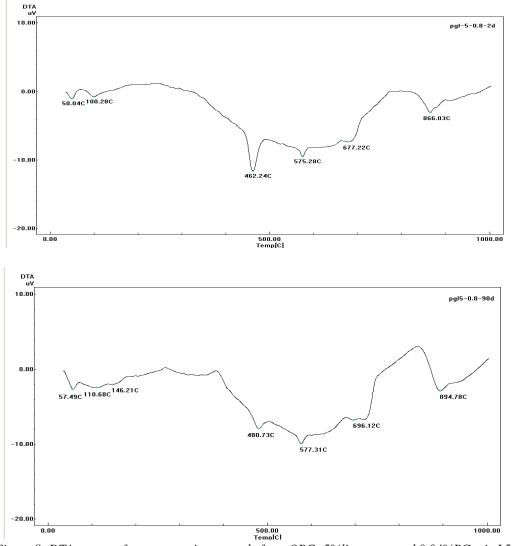


Figure 8: DTA curves of mortar specimens made from OPC- 5%limestone and 0.04%PG mix L5P2 after a) days b) 90 days






Figure 9: SEM micrographs of mortar mixes after 90 days of hydration a,b) mix L5 c,d) mix L5P2.

3.5. Differential thermal analysis (DTA)

DTA curves of the hardened mortar specimens made by 95% OPC + 5% limestone and 95% OPC + 5% limestone + 0.04 % PG, mixes L5 and L5P2 respectively after 2 and 90 days of hydration are shown in Figs 7,8. L5 mix after 2 days, see Fig.9-a, shows two endothermic peaks at 52° , 106° C which are related to removal of free water and dehydration of amorphous and illcrystalline CSH [28]. Another endothermic peak is located at 465°C, which is related to the dehydration of portalndite (CH) [29]. Three peaks are appeared 575°, 677° and 866°C. These endotherms could be related to the decomposition of lime stone (CaCO₃) of varying degrees of crystallinity [*30*]. After 90 days,Fig.7-b, L5 mix shows the same endotherms in its DTA curve as after days but with a notable increase in the intensity of the peak characterized CSH which shifted to higher temperature and located at 136°C. This indicates an intensive amount with increased crystallinity of the hydration products are formed.

DTA curve of mix LSP2 after 2 days, see Fig. 8-a, shows the same endotherms as L5 mix. The main difference was the slight increase in the enotherms characterized to CSH and CH located at 100° and 462° C respectively. This confirms the compressive strength results that presence of PG enhances the hydration reaction leading to formation of more hydrates. After 90 days, these two enotherms became more broadening and were shifted to higher temperatures, see Fig 8-b.



3.6. SEM

Microstructure of the formed hydrates in (95% OPC + 5% limestone) and (95% OPC + 5% limestone + 0.04 % PG), mixes L5 and L5P2 respectively after 90 days of hydration are shown in Figs 9. SEM micrograph of mix L5, Fig.9-a displays the formation of both microcrystalline and fibrous crystals of cement hydration products, mainly as calcium silicate hydrates (CSH) with low porosities. Beside, crystals of calcium carboaluminate hydrates and limestone particle could be identified in SEM micrographs. For mix L5P2, SEM micrograph shows A more dense structure of the formed hydrates which represents the formation of almost nearly amorphous hydrates due to the low porosity and the limited pore volume available to the deposition of the formed hydrates, Fig 9-b. These types of amorphous and ill- crystallized hydrates lea to a hardened cement pastes with stronger hydraulic characteristics.

4. Conclusion

On the basis of our study we can concluded that:

- -Admixing Portland clinker with Propylene glycol leads to increase its fineness .
- -Replacing Portland cement clinker by 5 and 10% limestone leads to increase its Blaine area, as indicted by GI, this effect improved in the presence of Propylene glycol.
- -Admixing of Portland and Portland-limestone cement by propylene glycol causes an increase in the water of consistency and reduction in both the initial and final setting times of their pastes.
- The mechanical properties of mortar specimens made from Portland and Portland-limestone cement admixed with PG were improved especially in the first 7 days.
- DTA and SEM results confirmed the improved properties achieved due to admixing OPC or PLC with PG.

Conflicts of Interest

The authors declare that they have no conflict of interest from any company or institution.

References

- [1]. Heren Z, Ölmez H, (1996). The influence of ethanol amines on the hydration and mechanical properties of Portland cement, Cem. Concr. Res. 26:701.
- [2]. Assaad JJ, Asseily SE, Harb J, (2009). Use of cement grinding aids to optimize clinker factor, Adv. Cem. Res. 21:1–8.
- [3]. Heinz D, Gobel M, Hilbig H, Urbonas L, Bujauskaite G, (2010) Effect of TEA on fly ash solubility at early strength of mortar, Cem. Conc. Res. 40: 392-397.
- [4]. Sandberg P and Doncaster F, (2004) On the mechanism of strength enhancement of cement paste and mortar with triisopropanol amine, Cem. Conc. Res. 34; 973–976.
- [5]. Teoreanu I and Guslicov G, (1999) Mechanisms and effects of additives from the dihydroxy-compound class on Portland cement grinding, Cem. Conc. Res 29(1):9–15.
- [6]. Katsioti M, Tsairidis PE, Giannatos P, Tsiboui Z, Marinos J, (2009) Characterization of various grinding aids and their impact on grindability and cement performance, Const. Buil. Mater. 23:1954-1959.
- [7]. Bravo, Grinding aids: a study on their mechanism of action ICCC Durban (South Africa) (2003).
- [8]. Gartner E., Myers D, (1993) Influence of tertiary Alkanol amines on Portland Cement Hydration, J. Amer. Ceram. Soc. 76 (6): 305-319
- [9]. Teoreanu I and Guslicov G, (1999) Mechanisms and effects of additives from the dihydroxy-compound class on Portland cement grinding, Cem. Conc. Res. 29(1):9–15.
- [10]. Hasegawa M, (2001) The effect of liquid additives on dry ultrafine grinding of quartz, Powd. Techn.114:145-151.
- [11]. Fuerstenau DW, Abouzeid AMZ, (2002) The energy efficiency of ball milling in comminution, Inter. J. Miner. Process. 67: 161-185.
- [12]. Tsivilis S, Chaniotakis E, Kakali G, (2002) An Analysis of the Properties of Portland Limestone Cements and Concrete, Cem. Concr. Comp. 24: 371-378.

- [13]. Siebel E, Sprung S, (1991) Influence of Limestone in Portland Limestone Cement on the Durability of Concrete. Beton 41(3): 113- 117.
- [14]. Detwiler R J, (1996) Properties of Concretes made with Fly Ash and Cements Containing Limestone, PCA R&D Serial No. 2082, Portld. Cem. Associ., Skokie, Illinois.
- [15]. Jackson P J, (1989) Manufacturing Aspects of Limestone-Filled Cements. Performance of Limestone-Filled Cements: Report of Joint BRE/BCA/Cement Industry Working Party, Building Research Establishment, Garston, Watford, England.
- [16]. Chrici M, Kenai S, Mansour M S; Mansour, (2007) Mechanical properties and durability of mortar and concrete containing natural pazzolana and lime stone blended cement, Cem. Concr. Comp. 29: 542-9.
- [17]. ASTM standards standard test method for normal consistency of hydraulic cement, ASTM C187-92: 195 (2008).
- [18]. ASTM standards (1983) standard test method for time of setting of hydraulic cement, Vicat needle, ASTM C191: 208 (1983).
- [19]. ASTM Designation: C-150, (2007).
- [20]. Locher FW, Seebach HMV, (1972) Influence of Adsorption on Industrial Grinding, Industrial and Engineering Chemistry Process Des. Dev. II, 190-197.
- [21]. Engelsen CH, (2008) Quality improvers in cement making State of the art, COIN Project report no 2, SINTEF.
- [22]. Teoreanu I, Guslicov G, (1999) Mechanisms and effects of additives from the dihydroxy-compound class on Portland cement grinding. Cem. Concr. Res. 29(1):9–15.
- [23]. Erdoğdu K, (2002) Hydration Properties of Limestone Incorporated Cementitious Systems. PhD. Thesis, METU, Civil Engineering Department, Ankara.
- [24]. Voglis N, Kakali G, Chaniotakis E, Tsivilis S (2005). Portland-limestone cements. Their properties and hydration compared to those of other composite cements, Cem. Concr. Comp. **27**(2):191-196.
- [25]. Marzouki A, Lecomte A, Beddey A, Diliberto C, Ben Ouezdou M, (2013), The effect of grinding on the properties of Portland-limestone cement, Const. Build. Mater. 48: 1145-1155.
- [26]. Perez JP, Nonat A, Pourchet S, Garrault M and Canevet C, (2003) Why TIPA leads to an increase in the mechanical properties of mortars whereas TEA does not. ACI Materials Journal 217: 583–594.
- [27]. Jolicoeur J, Morasse S, Shwrman J, Tagnit-Homou A, Slim F, Page M, (2007). Polyol-type compounds as clinker grinding aids: influence of powder fluidity and on cement hydration, 12th international Congress on the chemistry of cement
- [28]. Hashem FS, Amin MS, El-Gamal SMA (2013). Improvement of acid resistance of Portland cement pastes using rice husk ash and cement kiln dust as additives. J. Therm. Calorm. ;111 1391–1398.
- [29]. Heikal M, El-Didamony H. (1999), Pozzolanic activity of Homra with lime, Mansoura Science Bulletin. 26 79–95.
- [30]. El-Gamal, SMA, Hashem, FS, Amin; MS, (2012) Thermal resistance of hardened cement pastes containing vermiculite and expanded vermiculite, J. Therm. Anal. calorm. 109 217–226.